# Unravelling the link between COVID-19 and Periodontitis



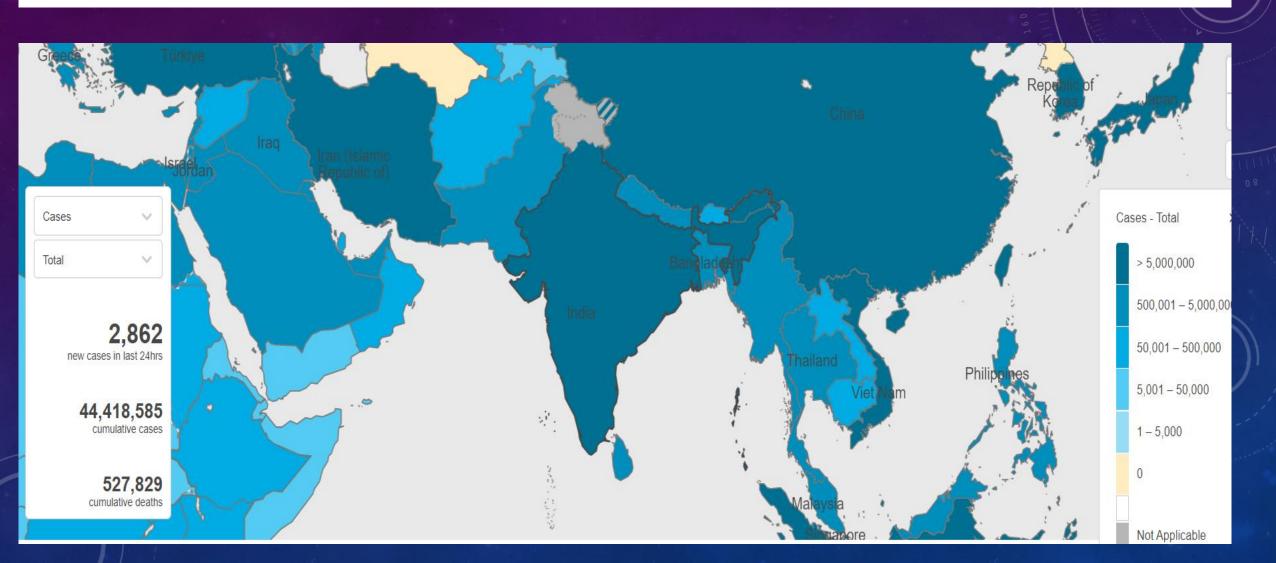
## ARE WE OUT OF THE NIGHTMARE YET?

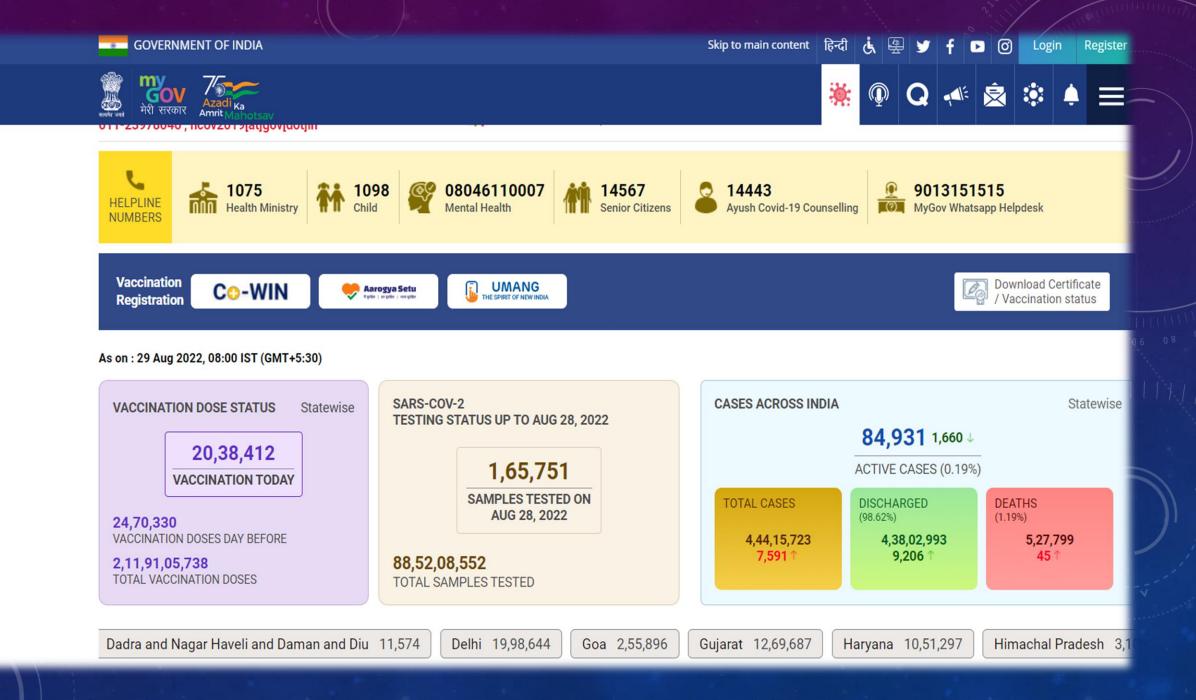
5

BCCL

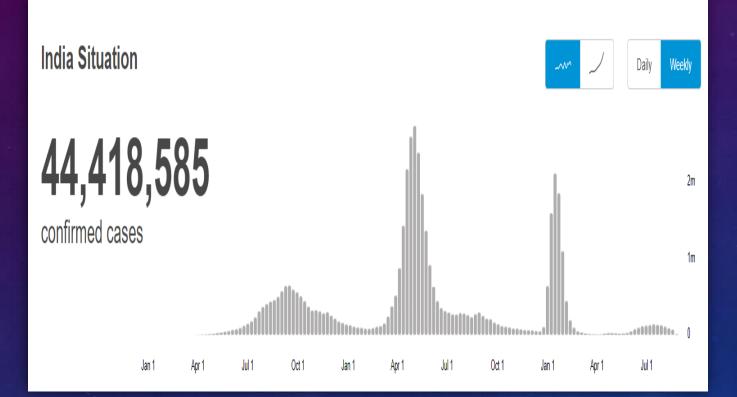


In India, from 3 January 2020 to 4:12pm CEST, 30 August 2022, there have been 44,418,585 confirmed cases of COVID-19 with 527,829 deaths, reported to WHO. As of 16 August 2022, a total of 2,085,387,344 vaccine doses have been administered.





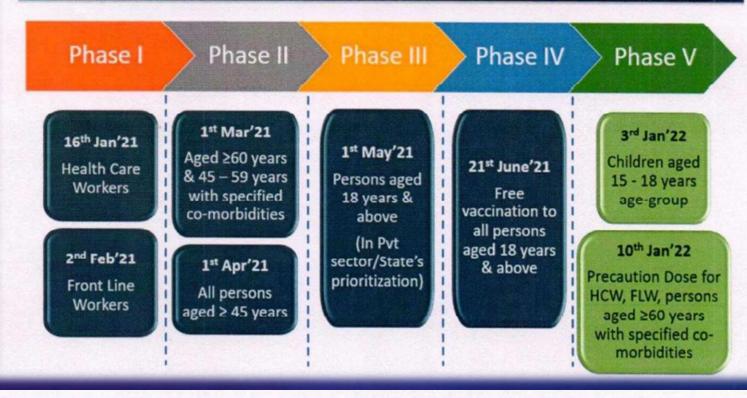
## Daily trends in the number of reported cases as given by WHO



August 29, 2022

10,453 Confirmed Cases

#### **National COVID-19 Vaccination Policy**

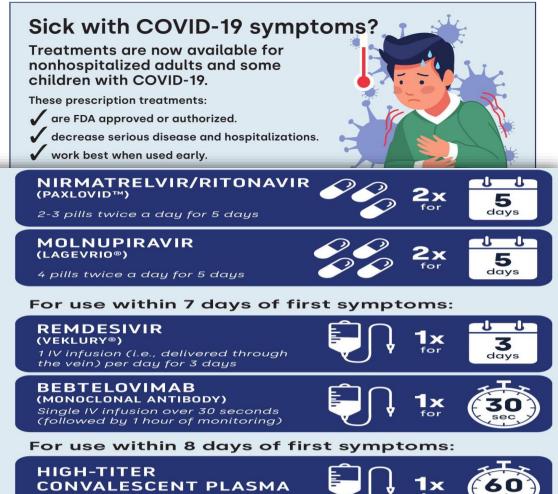


Keeping in mind the evolving situation of the Covid-19 pandemic and the emerging evidence, the expert group has decided to expand Covid-19 vaccination program to children aged 12 to 14 years from March 2022. Only CorBEvax would be used for these beneficiaries in the age group of 12 to 13 years & 13-14 years in government CVCs in view of vaccine security issues and limited availability of other Covid-19 vaccines approved for this age group.

#### **EVEN AFTER GETTING VACCINATED,** WHY IS IT IMPORTANT TO:



#### GET THE FACTS Available Outpatient COVID-19 Treatments



Single IV transfusion over 60 minutes





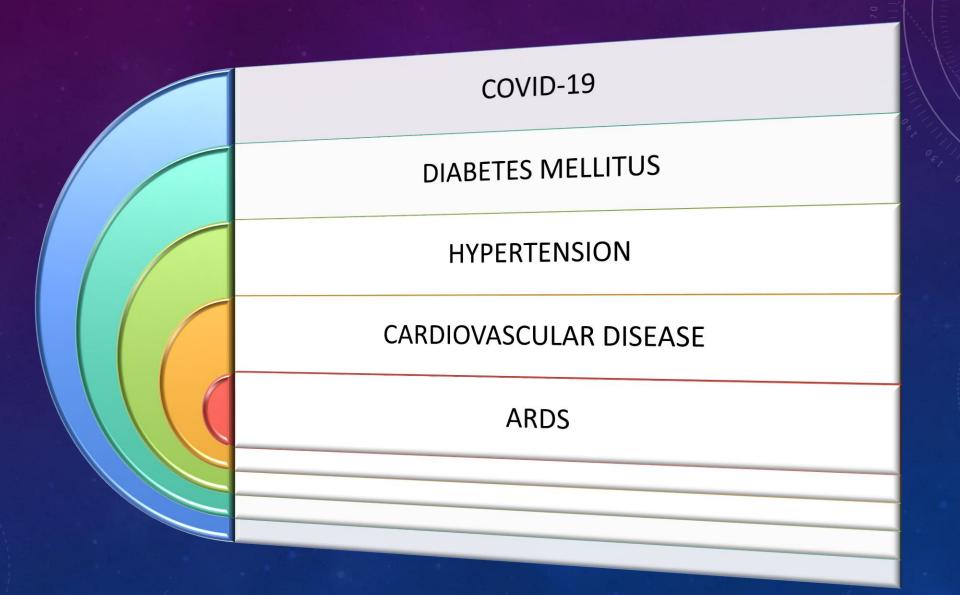
For more information on therapeutics, visit: COVID19LearningNetwork.org



American College of Emergency Physicians



### ASSOCIATION OF SEVERITY OF COVID-19 INFECTION WITH COMORBIDITIES



## **ROLE OF ORAL CAVITY IN COVID-19**

Xu et al., 2020 suggested relevant role of oral mucosa in the transmission and pathogenicity of SARS-CoV-2

Periodontitis is one of the most prevalent chronic inflammatory noncommunicable diseases (NCDs) (Eke et al., <u>2015</u>).

The Global Burden of Disease (GBD) Study have reported that 50% of adults are affected by mild-tomoderate periodontitis, and 10% by the severe form of the disease, rendering it the sixth most prevalent condition affecting mankind (Petersen & Ogawa, <u>2012</u>)

### PERIODONTITIS

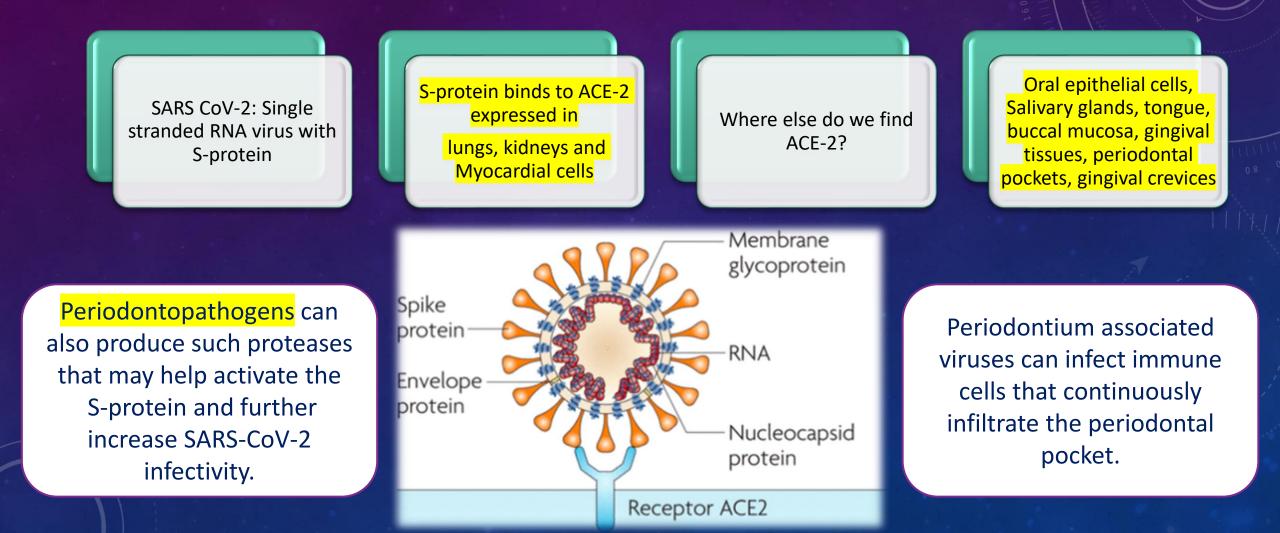
#### DIABETES MELLITUS

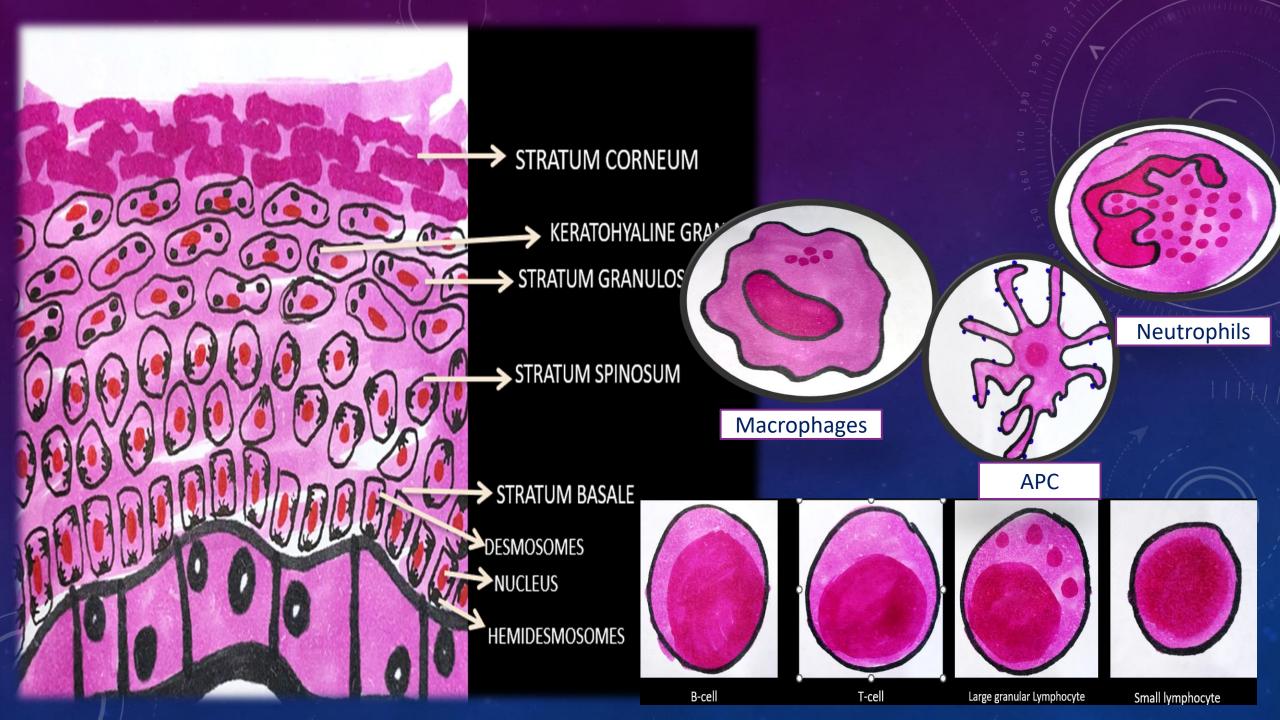
#### HYPERTENSION

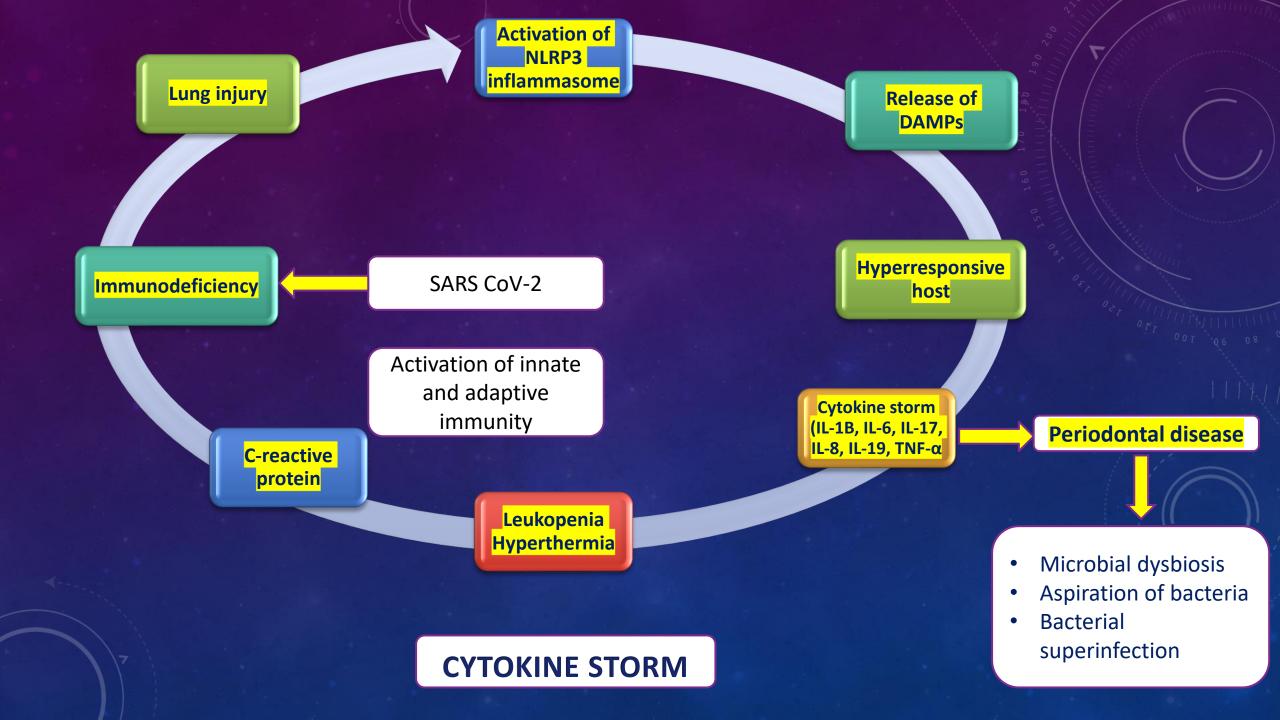
#### CARDIOVASCULAR DISEASE

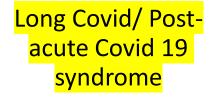
PREMATURE MORTALITY

#### **NEXUS BETWEEN COVID-19 AND PERIODONTAL DISEASE**









#### <mark>Hypercytokinemia</mark>

## CONSEQUENCES

Enhanced vascular permeability



Systemic inflammation

Acute lung injury

#### **POSSIBLE LINK BETWEEN COVID-19 AND PERIODONTITIS**

#### COVID-19 & Periodontitis: The cytokine connection V Sahni, S Gupta Medical hypotheses 144, 109908

### SARS-CoV-2 detection in gingival crevicular fluid S Gupta, R Mohindra, PK Chauhan, V Singla, K Goyal, V Sahni, R Gaur, Journal of dental research 100 (2), 187-193

The intriguing commonality of NETosis between COVID-19 & Periodontal disease S Gupta, V Sahni Medical Hypotheses 144, 109968 Active matrix metalloproteinase-8 (aMMP-8) point-of-care test (POCT) in the COVID-19 pandemic

Sorsa, V Sahni, <u>N Buduneli</u>, <u>S **Gupta**</u>... - Expert Review of ..., 2021 - Taylor & Francis ntroduction Active matrix metalloproteinase (aMMP)-8 utilized in point-of-care testing (POCT) s regarded as a potential biomarker for periodontal and peri-implant diseases. Various ...

Validation of a noninvasive aMMP-8 point-of-care diagnostic methodology in COVID-19 patients with periodontal disease S Gupta, <u>R Mohindra</u>, M Singla, S Khera... - Clinical and ..., 2022 - Wiley Online Library Objectives The aim of this study was to validate an active matrix metalloproteinase (MMP-8) point-of-care diagnostic tool in COVID-19 patients with periodontal disease. Subjects, ... ☆ Save 切 Cite All 7 versions



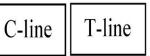
Salivary test kit used to detect the presence of aMMP-8 in periodontitis patients



ImplantSafe aMMP-8 (also a rapid lateral flow chromatography immunotest)

 $\square$ A G N 0 S С 0 0 L S





Two lines (Control line; C-line and Test line; T-line) due to elevated saliva aMMP-8 indicate elevated risk for periodontitis.



Hirschmann microcapillary pipettes

Gupta et al. assessed the presence of SARS-CoV-2 in GCF samples from 33 patients with COVID-19. The virus was detected only in asymptomatic carriers and patients who were mildly symptomatic, whereas individuals with poor oral hygiene had elevated inflammatory exudate levels.

The authors concluded that periodontal pockets may aid in virus replication; as the viral load in GCF increases, the virus gains entry via saliva to the systemic circulation. Therefore, GCF could represent a potential mode of transmission

#### **SUPPORTING LITERATURE**

Zheng et al., 2020 reported high neutrophil counts and lower lymphocyte counts in patients with severe COVID-19 compared with those with mild symptoms. Increased neutrophil counts are commonly associated with bacterial infections but more rarely observed in viral infections. Zheng et al. suggested that bacterial superinfection may be widespread in severe COVID-19 cases, and that bacterial infections could supersede the original viral infection

Larvin et al, 2020 assessed the impact of periodontal disease on COVID19 outcomes. The authors found a higher risk of mortality in COVID-19 individuals with bleeding gums and concluded that mortality risk was higher in patients with periodontal disease. Hence, it is essential to assess oral health status in patients with COVID-19 to prevent adverse outcomes.

#### Periodontal maintenance to limit systemic cytokine levels

The American Dental Association recommends using 0.2% to 0.5% povidone solutions or 1% hydrogen peroxide to reduce viral transmission.

In hospitalized individuals, oral hygiene measures and reducing plaque build-up can minimize bacterial loads, prevent aspiration of oral pathogens, and reduce the risk of pneumonia or respiratory illness.

Administration of ACE inhibitors might increase ACE2 levels and enhance the antiinflammatory response. **Combinations of** periodontal therapy and ACE inhibitors might reduce periodontal disease progression and thereby minimize the risk of adverse COVID-19 outcomes

Non-surgical periodontal therapy along with treatment using anti-cytokine inhibitors may have beneficial effects in patients infected with SARS-CoV-2.

## CONCLUSION

The current evidence suggests that increased production of pro-inflammatory cytokines is the foremost cause of the adverse events related to COVID-19. Poor oral hygiene could exaggerate SARS CoV-2 infection,

it is essential to maintain good oral hygiene and periodontal health to preserve overall health

Periodontal disease could further enhance cytokine release via altered microflora, expression of multiple viral receptors, bacterial superinfection, and aspiration of periodontal pathogens Early detection and treatment of periodontal disease, as well as identification of hyperresponsive individuals through cytokine profiling, may assist in selection of appropriate treatment modalities.

#### TAKE HOME MESSAGE

Another source of the fallacy is the vicious circle of illusions which consists on the one hand of believing what we see, and on the other of seeing what we believe.

Sir Thomas Clifford Allbutt